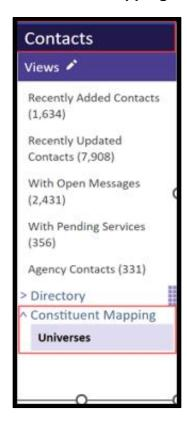
Using L2 in IQ5

Market: House, Senate

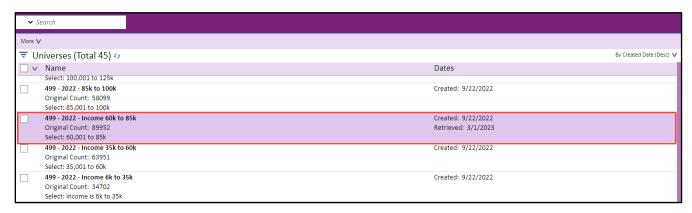
Description: This guide will show you how to manage your L2 data within IQ. L2 data must be configured within L2 first and integrated into your IQ system. Please reach out to your IQ Consultant for assistance with the initial data integration.

Import or Update Universe to IQ

1. Navigate to Contacts → Views → Constituent Mapping → Universes.



2. Select the appropriate universe from the list in the middle column.

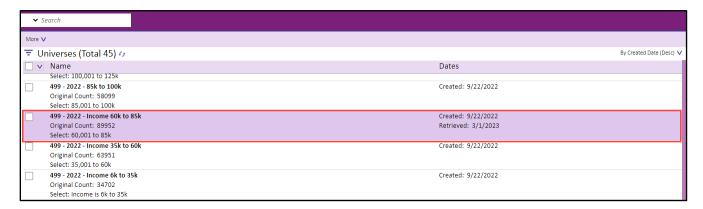


3. From the reading pane on the right-hand side, click Retrieve Universe Information.



View Contacts

1. Select the appropriate universe from the list in the middle column.



2. From the reading pane on the right-hand side, click Update All Contacts.

