

# **Updating Multiple Contact Records**

Market: House, Senate

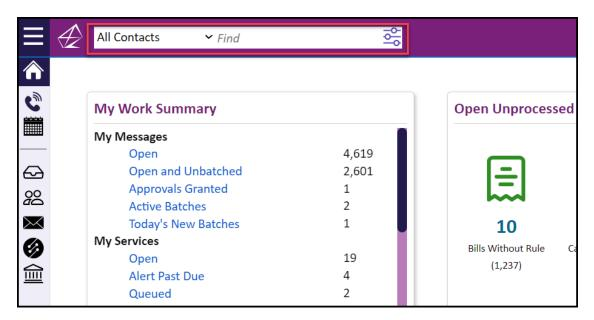
**Description:** These instructions teach users how to modify information for multiple

contact records.

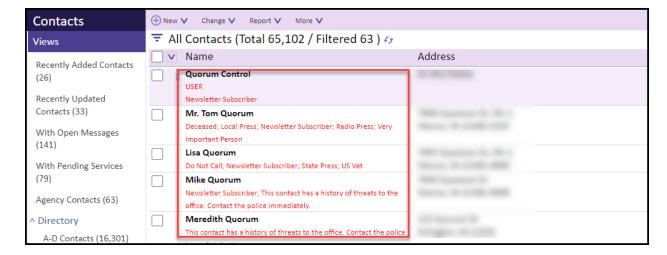
## **Search for Contact Records**

#### Option 1: Search for contact records via Contact Search

1. Search for records in the contacts search bar. Results will display in the Contacts application.



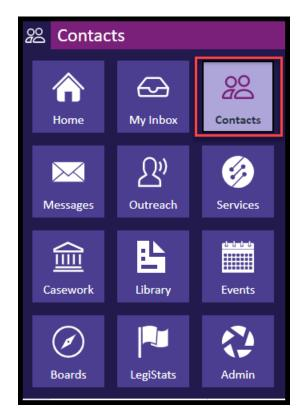




2. Go to Selecting Multiple Records.

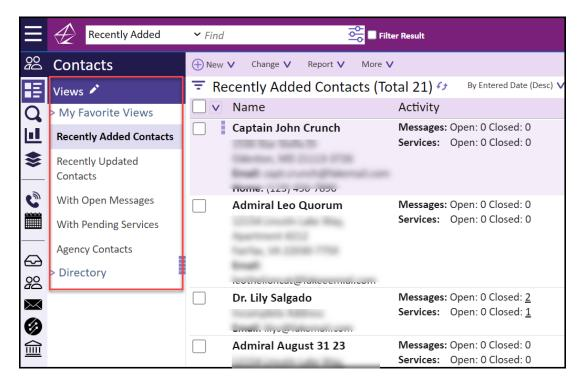
### Option 2: Search for contact records via Contact Views

1. From the IQ Feature Menu, select the **Contacts** application.





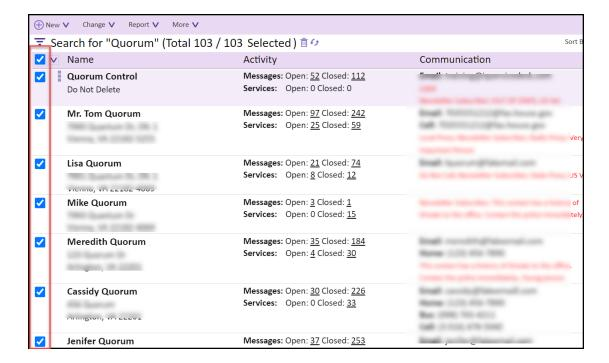
**2.** Use the Views to search for records.



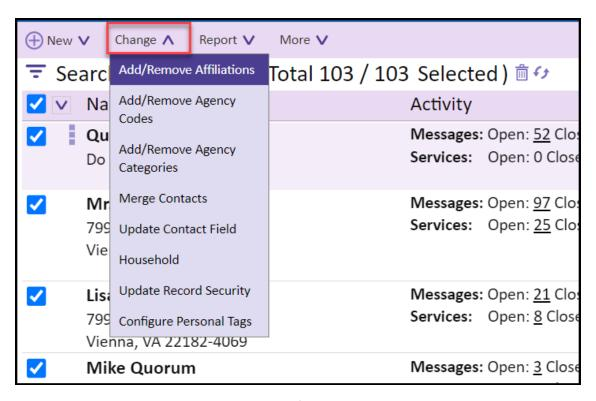
**3.** Go to Selecting Multiple Records

# **Selecting Multiple Records**

1. Select the set of records to update by checking in the to the left of the name.



**2.** Click **Change.** Select the attribute or action that you want to apply to all the selected records.



Page 4 of 4